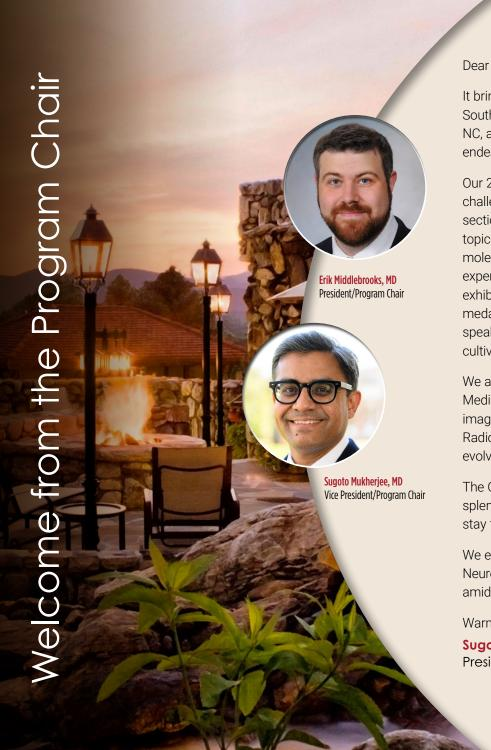
48th Annual Meeting Southeastern Neuroradiological Society

October 17-20, 2024

The Omni Grove Park Inn Asheville, NC







Dear Friends,

It brings me great pleasure to invite you all to join us for the 48th Annual Meeting of the Southeastern Neuroradiological Society, which will convene from Oct 17-20, 2024, in Asheville, NC, at the historic Omni Grove Park Inn, providing an ideal backdrop for our educational endeavors.

Our 2024 annual meeting boasts an impressive lineup of neuroradiology experts covering challenging neuroimaging topics and exploring cutting-edge technologies. Subspecialty sections on head & neck, pediatric, spine, oncology, vascular imaging, and more will delve into topics ranging from 7 Tesla MRI, photon counting CT, to artificial intelligence and emerging molecular imaging techniques. The intimate setting fosters meaningful interactions with experts and thought leaders, complemented by activities like "Stump the Stars" and educational exhibits and scientific sessions. Social events include receptions, evening dinners, and a gold medal awards ceremony, enhancing networking opportunities. Aside from the impressive speakers and stimulating topics, what truly distinguishes this event is the chance it provides to cultivate friendships and forge collaborations.

We are honored to have Dr. Ana Franceschi, MD, from the Donald and Barbara Zucker School of Medicine at Hofstra/Northwell, as our Keynote Speaker, renowned for her expertise in molecular imaging markers and hybrid imaging techniques. Additionally, Dr. Richard Duszak, Chair of Radiology at the University of Mississippi, will deliver the Annual Chris Ullrich Lecture on the evolving role of non-physician practitioners in radiology.

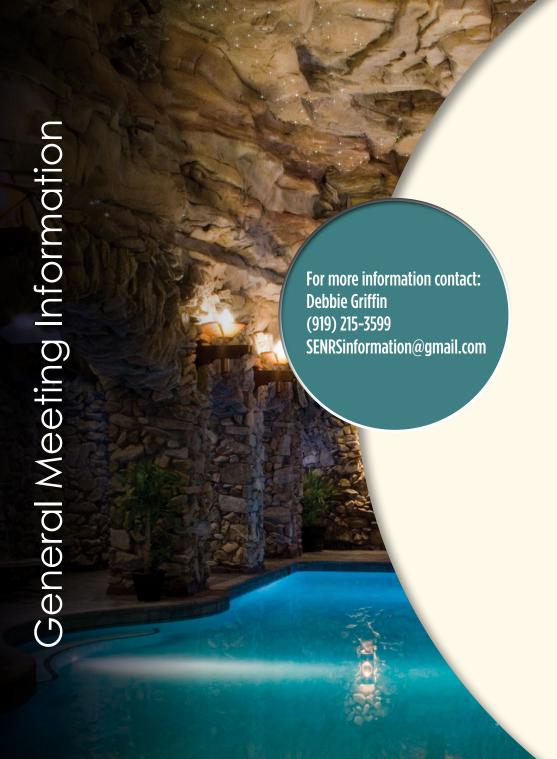
The Omni Grove Park Inn Resort & Spa offers a quintessential Southern experience with its splendid views, exceptional service, and array of activities, ensuring a rewarding and enjoyable stay for attendees.

We eagerly anticipate welcoming you to the Annual Meeting of the Southeastern Neuroradiological Society, promising an enriching blend of education and relaxation amidst the beauty of the Blue Ridge Mountains.

Warm regards,

Sugoto Mukherjee

President-Elect and Program Chair



JOINT ACCREDITATION: In support of improving patient care, the Duke University Health System Department of Clinical Education & Professional Development is accredited by the American Nurses Credentialing Center (ANCC), the Accreditation Council for Pharmacy Education (ACPE), and the Accreditation Council for Continuing Medical Education (ACCME), to provide continuing education for the health care team.

CREDIT DESIGNATION: Duke University Health System Department of Clinical Education and Professional Development designates this live activity for a maximum of 15 AMA PRA Category 1 Credit(s)™. Physicians should claim only credit commensurate with the extent of their participation in the activity.





RESOLUTION OF CONFLICTS OF INTEREST: Duke University Health System Clinical Education & Professional Development has implemented a process to resolve any potential conflicts of interest for each continuing education activity in order to help ensure content objectivity, independence, fair balance, and the content that is aligned with the interest of the public.



The Omni Grove Park Inn Resort & Spa in Asheville, North Carolina

The Omni Grove Park Inn Resort & Spa in Asheville, North Carolina is one of the American South's oldest and most famous grand resorts. Built in 1913 overlooking the Blue Ridge Mountains, the Inn is a favorite year-round destination. Its splendid views, old world charm, peerless amenities, long tradition of exceptional service and hospitality make it a place to savor as one of the most enduringly original and exciting resorts in America.

Amenities include golf, tennis, two pools, sports complex, 18-station Paramount fitness center, shops, fine dining and children's programs and the finest spa in North America with over 40,000 square feet dedicated to your relaxation.

Guest rooms in the Historic Main Inn are newly refurbished and contain original solid oak furnishings. Additional features include refrigerators, coffee makers, irons and ironing boards, in-room safes, in-room pay movies, cable television, voice mail, dataports, and windows that open for fresh mountain air. Both mountain view and property view rooms are available in both the contemporary wings and historic Main Inn. The mountain view rooms face the Blue Ridge and Smoky mountain ranges with the golf course below and the City of Asheville in between. The property view rooms overlook the Spa or the front courtyard.

Getting to The Omni Grove Park Inn Resort & Spa

Asheville is located in the Western North Carolina mountains which is home to the highest mountains east of the Mississippi River. The Omni Grove Park Inn is located just off I-40 (take I-240 into Asheville). The Asheville Regional Airport (AVL) is nine miles southeast of Asheville (25 minutes from the The Omni Grove Park Inn).

Meeting Social Events

- Buffet dinner Thursday, 7 pm
- Awards dinner Friday, 7 pm

Guests of speakers and attendees must be registered to ensure accurate headcounts. Please RSVP when registering for the meeting. If plans change, please let us know as soon as possible. If you RSVP for the dinners and do not attend, you will be charged for the cost of your meal.



The Omni Grove Park Inn Resort & Spa in Asheville, North Carolina

HOTEL RESERVATIONS

Room rates are \$429 (Run of House) per night single/ double occupancy for Run of House rooms. Upgraded rooms are available at \$509 for Deluxe Mountain View Rooms, and \$549 for Premium Mountain View Rooms. Executive King Suites at \$804 and Club Rooms at \$894 based upon availability. Current room tax is 13% (subject to change) and all rooms are subject to an additional \$35 mandatory resort charge. This charge is per night per room and includes the following services: toll free and local calling, in-room high speed internet access, entrance to fitness center, in-room coffee and tea, and a newspaper available upon request. Children under 16 stay free in room with parent or adult. There is a \$40 per person charge for third and fourth persons (over 18) sharing a room. Handicap accessible rooms are available. Check-in time is after 4:00 p.m. and check-out time is 11:00 a.m. Valet parking is available for \$35 per night. Self-parking or day pass is \$25 per night/day.


A block of rooms has been reserved for the dates of this meeting. The rates will be available up to three days prior and three days after the meeting, subject to availability. These rooms will be held until the block is full or until the cut-off date of **Tuesday**, **September 17**, **2024**. The group rates may not be available for reservations made after the cut-off date.

We suggest you make reservations early. This is one of the most popular times of year in the Asheville/ Blue Ridge Mountain area as the brilliant color of the changing leaves brings visitors from all over.

To make reservations, call 1.800.438.5800 and reference Southeastern Neuroradiologic Society.

Reservations for resort activities can also be made by calling 1.800.438.5800. It is recommended that reservations for spa treatments, dining reservations and tee times are booked as early as possible to ensure the best selection and times. Make sure to let them know you are with SENRS to receive a 20% discount on current golf pricing.





2024 SENRS Speakers

Amit Agrawal, MD

Associate Professor of Radiology Mayo Clinic Jacksonville, FL

Asim K. Bag, MBBS, MD

Associate Member, Diagnostic Imaging St. Jude Children's Research Hospital Memphis, TN

Katie Carpenter Bailey, MD

Assistant Professor, Radiology University of South Florida James Haley VA Hospital Tampa, FL

Richard D. Beegle, MD

Department of Radiology Mayo Clinic Jacksonville, FL

Rita G. Bhatia, MD

Associate Professor Clinical Radiology, Otolaryngology and Neurological Surgery University of Miami Miami, FL

Paul M. Bunch, MD

Associate Professor, Radiology Wake Forest School of Medicine Winston-Salem, NC

Colin P. Derdeyn, MD

Professor and Chair, Radiology University of Virginia Charlottesville, VA

Austin X. Dixon, MD, MBA

Assistant Professor Duke University Medical Center Durham, NC

Richard Duszak, Jr., MD

Professor, Radiology University of Mississippi Jackson, MS

Reza F. Forghani, MD, PhD

Clinical Professor, Radiology Vice Chair of Al University of Florida Gainesville, FL

Alexandra M. Foust, MD

Assistant Professor, Radiology Vanderbilt University Nashville, TN

Ana M. Franceschi, MD, PhD

Associate Professor, Radiology Lenox Hill Hospital New York, NY

Vivek Gupta, MD

Associate Professor, Radiology Mayo Clinic Jacksonville, FL

Kevin D. Hiatt, MD

Assistant Professor, Radiology Wake Forest School of Medicine Winston-Salem, ND

Anthony Higginbotham, MD

Assistant Professor University of Virginia Charlottesville, VA

Dhairya A. Lakhani, MD

Clinical Fellow, Neuroradiology Johns Hopkins University Baltimore, MD

Michael Malinzak, MD, PhD


Assistant Professor, Radiologyu Duke University Medical Center Durham, NC

Maria Gisele Matheus, MD

Associate Professor, Radiology Medical University of South Carolina Charleston, SC

Colin McKnight, MD

Associate Professor, Radiology Vanderbilt University Nashville, TN



2024 SENRS Speakers (CONTINUED)

David A. Miller, MD

Assistant Professor, Radiology Mayo Clinic Jacksonville, FL

Frank J. Minja, MD

Associate Professor, Radiology Emory University Atlanta. GA

Bradford C. Mitchell, MD

Neuroradiologist Charlotte Radiology, PA Charlotte, NC

John Murray Jr., MD

Assistant Professor, Radiology Mayo Clinic Jacksonville, FL

Natalya Nagornaya, MD

Asssistant Professor, Radiology University of Miami School of Medicine Miami, FL

Susan Palasis, MD

Professor, Radiology Emory University School of Medicine Atlanta, GA

Ephraim Parent, MD PhD

Associate Professor, Radiology Mayo Clinic Jacksonville, FL

Sohil H. Patel, MD

Associate Professor, Radiology University of Virginia Charlottesville, VA

C. Douglas Phillips, MD

Professor, Radiology Weill Cornell Medical College New York, NY

Martin G. Radvany, MD

Clinical Assistant Professor, Radiology Nova Southeastern University Attending Radiologist Lakeland Regional Medical Center Lakeland, FL

Tanvir Rizvi, MBBS, MD

Associate Professor, Radiology University of Virginia Charlottesville, VA

Noah D. Sabin, MD, JD

Associate Member, Radiology St. Jude Children's Research Hospital Memphis, TN

Gaurav Saigal, MD

Professor of Clinical Radiology University of Miami School of Medicine Miami, FL

Sukhwinder Johnny Sandhu, MD

Assistant Professor, Radiology Mayo Clinic Jacksonville, FL

Ilona M. Schmalfuss, MD

Clinical Professor University of Florida North Florida/South Georgia VA Gainesville, FL

Deborah R. Shatzkes, MD

Professor, Radiology and Otolaryngology Zucker School of Medicine, Hofstra-Northwell New York, NY

Andrew J. Steven, MD

Staff Radiologist Oschner Health System New Orleans, LA

Yang Tang, MD, PhD

Associate Professor, Radiology Virginia Commonwealth University Richmond, VA

Charlotte S. Taylor, MD

Assistant Professor, Radiology University of Mississippi Jackson, MS

THURSDAY, OCTOBER 17, 2024

ENT/HEAD & NECK		RADIOLOGY PRAC	CTICE/QUALITY & SAFETY
12:00-12:10 pm	Opening Remarks	3:05-3:25 pm	Transforming Neuroradiology –
12:10-12:30 pm	Patterns of Skull Base Lesions and Their Mimics		Integration of Clinical Practice Johnny Sandhu, MD
	Rita Bhatia, MD	3:25-3:45 pm	Perceptual Errors in Neuroradiology: More Than Meets The Eye
12:30-12:50 pm			Sohil Patel, MD
12:50-1:10 pm	Impaled, Inhaled, Ingested: Foreign Bodies in the Head and	3:45-4:05 pm	Investing in Radiology Ventures Austin Dixon, MD, MBA
	Neck and Challenging Cases Charlotte Taylor, MD	4:05-4:25 pm	
1:10-1:30 pm	Break		Frank Minja, MD
1:30-1:50 pm	Salivary Gland Pathology: Case-based Review	4:25-4:30 pm	
	Debbie Shatzkes, MD	4:30-5:15 pm	Chris Ullrich Lecture : Non-Physician Practitioners in Radiology: Marketplace Disruption or Solution?
1:50-2:10 pm	Eponymic Head and Neck Lesions C. Douglas Phillips, MD		Richard Duszak, MD
2:10-2:30 pm	Outside the Spine: Commonly	5:15-5:25 pm	Q&A
·	Overlooked Neck Trauma Anthony Higginbotham, MD	5:25-5:45 pm	
2:30-2:35 pm	Q&A	·	Stump the SENRS Stars
2:35-3:05 pm	Break	7:00 pm	Reception and Dinner

FRIDAY, OCTOBER 18, 2024

PEDS		BRAIN	
7:30-8:00 am	Business Meeting	11:00-11:20 am	Amino Acid PET Discrimination of
			Progressive Intracranial Metastatic Disease From Radiation Necrosis Ephraim Parent, MD PhD
8:05-8:25 am	Incorporating Perfusion MR into Clinical Pediatric		·
	Neuroimaging Practice	11:20-11:40 am	· · · · · · · · · · · · · · · · · · ·
	Susan Palasis, MD		White Matter Disease Yang Tang, MD, PhD
8:25-8:45 am		11:40 am-12:00 pm	Current State of Functional MRI in the
	of Pediatric Brain Tumors	·	Presurgical Planning of Brain Tumors
	Noah Sabin, MD, JD		Dhairya Lakhani, MD
8:45-9:05 am	Developmental Abnormalities	12:00-12:20 pm	Acute Encephalopathic Syndromes
	of the Pharyngeal Apparatus	,	Natalya Nagornaya, MD
	llona Schmalfuss, MD		
9:05-9:25 am	Brook	12:20-12:25 pm	Q&A
7.05-7.25 dill		12:25-1:25 pm	KEYNOTE ADDRESS: Novel Imaging
9:25-9:45 am	Chasing Spinal Leptomeningeal	12.25 1.25 p	Biomarkers in Dementia Therapeutics
	Metastases: Strategies to Optimize		Ana Franceschi, MD, PhD
	Pediatric Spine Imaging Protocols		
	Asim Bag, MBBS, MD	6:30 pm	Reception
9:45-10:05 am	Neuroimaging Findings	7:00 pm	Dinner and Awards
	in Non Accidental Trauma		
	Alexandra Foust, MD		
10:05-10:25 am	Extracranial Vascular		
	Malformations in Children		
	Gaurav Saigal, MD		
10:25-10:30 am	Q&A		
10:30-11:00 am	Break		

SATURDAY, OCTOBER 19, 2024

SPINE		ADVANCED IMAGING	,
8:00-8:05 am	Welcome and Announcements	11:20-11:40 am	Clinically Impactful Al Tool Selection and Deployment in
8:05-8:35 am	Interesting Case Presentations		Clinical Practice: Practical Overview, Pearls and Pitfalls
8:35-8:55 am	Abstract Presentations		Reza Forghani, MD, PhD
8:55-9:15 am	BREAK	11:40 am-12:00 pm	Clinical Imaging of Epilepsy at 7T:
9:15-9:35 am	Imaging Approach to Myelopathy and Myelitis		Practical Approach Vivek Gupta, MD
	Tanvir Rizvi, MBBS, MD	12:00-12:20 pm	Post-Mortem CT in Trauma:
9:35-9:55 am	Missed Findings on Spine MRI Katie Carpenter Bailey, MD		One Year Experience Brad Mitchell, MD
10:05-10:25 am	Nontraumatic Spinal Emergencies Gisele Matheus, MD	12:20-12:40 pm	Photon Counting CT, The New Frontier in CT John Murray, MD
10:25-10:45 am	Vascular Lesions of the Spine Richard Beegle, MD	12:40-1:00 pm	The Parasagittal Dural Space: Review of Proposed Roles in CSF
10:45-10:50 am	Q&A		Efflux and Neurologic Surveillance Colin McKnight, MD
10:50-11:20 am	Break	1:00-1:05 pm	·

SUNDAY, OCTOBER 20, 2024

VASCULAR/INTERVENTIONS

8:00-8:05 am		9:25-9:45 am	CVR Mapping for Characterization of Vascular Diseases
8:05-8:25 am	Vessel Wall Imaging of Intracranial Aneurysms		Amit Agarwal, MD
	Andrew Steven, MD	9:45-10:05 am	CT Perfusion for Acute Stroke – Pearls and Pitfalls
8:25-8:45 am	Considerations With Ruptured and Unruptured Aneurysms		Kevin Hiatt, MD
	Martin Radvany, MD	10:05-10:25 am	Advances In Minimally Invasive Treatments In the Spine
8:45-9:05 am	Current and Future Indications for Stroke Thrombectomy and		David Miller, MD
	Implications for Imaging Colin Derdeyn, MD	10:25-10:35 am	Q&A
	20 20. 437,	10:35-10:45 am	Closing Remarks & Adjourn
9:05-9:25 am	BREAK		